Technical Product Submittal - HTHP290-40

Model Number:	HTHP290-40			
HEATING	-			
(1) Input Power (kW)	9.80			
(1) Heating Capacity (kW)	40.1			
(2) Input Power (kW)	13.10			
(2) Heating Capacity (kW)	38			
(3) Input Power (kW)	16			
(3) Heating Capacity (kW)	38.40			
(1) C.O.P. (W/W)	4.10			
(2) C.O.P. (W/W)	2.90			
(3) C.O.P. (W/W)	2.40			
(2) Water Flow Rate (L/s)	1.14			
(2) Nominal Useful Head (kPa)	153			
ERP Efficiency Class (Water @ 35°C/55°C)	A++/A++			
COMPRESSOR				
Compressor Type	Scroll DC Inverter			
Number of Compressors	2			
REFRIGERANT				
Refrigerant Type	R290			
FANS				
Fan Type	EC			
Number of Fans	1			
INTERNAL HEAT EXCHANGER				
Type of Heat Exchanger	Plate			
Number of Heat Exchangers	1			
Water Content (L)	2.80			
HYDRAULIC CIRCUIT				
Water Content of Hydraulic Circuit (L)	4.5			
Maximum pressure hydronic kit (safety valve setting)	6			
Min. Water Volume (L)	365			
Maximum Pump Power Input (kW):	1.04			
ELECTRICAL DATA				
Power Supply (V)	400V/3P+N+T/50Hz			
Max. Input Power (kW)	23			
Max. Input Power w/Antifreeze Kit (kW)	23			
NOISE LEVEL				
Sound Power Level Lw (dB)	82			
Sound Pressure Level @ 10m (dB)	50			
WEIGHT				
Operating Weight (kg)	542			

Performance referring to the following conditions, according to standard 14511:2022:

- 1. (1) Heating: outdoor air temperature 7° C DB/ 6° C WB*; in/out water temp $30/35^{\circ}$ C.
 - (2) Heating: outdoor air temperature 7°C DB/6°C WB*; in/out water temp 47/55°C.
 - (3) Heating: outdoor air temperature 7°C DB/6°C WB*; in/out water temp 55/65°C.
- 2. Sound power level: heating mode condition (1); value calculated based on measurements made in accordance with standard UNI EN ISO 9614- 2, compliant with the requirements of the Eurovent certification.
- 3. Sound pressure level: value calculated from the sound power level using ISO 3744:2010.
- *DB & WB represent dry-bulb and wet-bulb air temperatures respectively





Technical Product Submittal - HTHP290-40

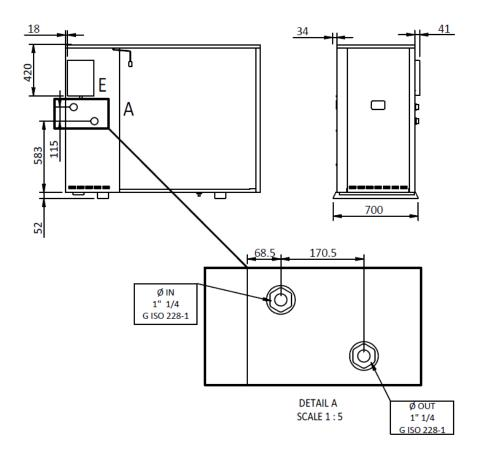
Seasonal Performance at Different Temperature Levels

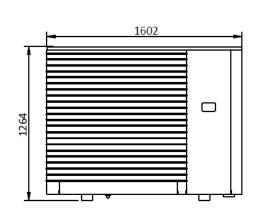
Model	SCOP (LT)	SCOP (MT)	SCOP (HT)
HTHP290-40	4.09	3.44	2.98

LT: Heating in medium climate conditions, Tbiv = -7 °C, low temperature (35 °C,), variable output, fixed flow rate.

MT: Heating in medium climate conditions, Tbiv = -7 °C, medium temperature (55 °C,), variable output, fixed flow rate.

HT: Heating in medium climate conditions, Tbiv = -7 °C, high temperature (65 °C,), variable output, fixed flow rate.



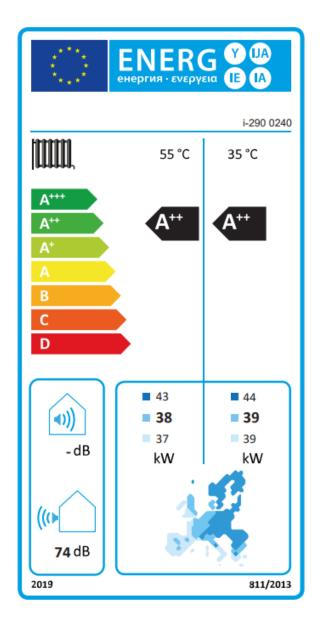


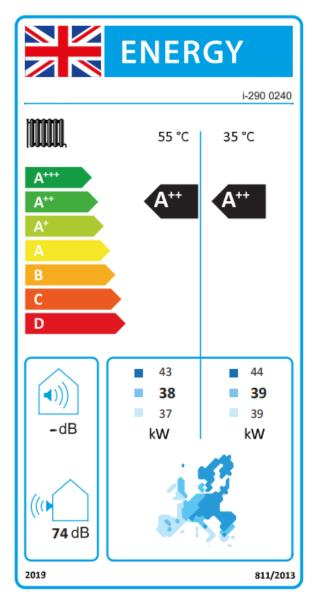
Model i-290	Lenght [mm]	Widht [mm]	Height [mm]	Plumbing connections IN/OUT	Dimensions with packaging (length x width x height)[mm]
0121 / 0123 / 0125 / 0127	1610	710	1270	1" 1/2 G	1780x820x1430





Data label and Product Fiche - HTHP290-40





Product Fiche	Unit	
Supplier's Name	Rinnai UK	
Supplier's Model	HTHP290-40	
ERP Efficiency Class	A++/A++	
COP ₁	4010	W/W
COP ₂	2.90	W/W
COP ₃	2.40	W/W
SCOP ₁	4.09	W/W
Heating Input₁	9.80	kW
Heating Input ₂	13.10	kW
Heating Input₃	16	kW
Temperature Setting*	78	°C
Refrigerant Type	R290	
Indoor Sound Power Level (LWA)	82	dB
Sound Pressure Level @ 10m (dB)	50	dB



